



CONTENTS

Showers	0
Aurajet Showers	10
Satinjet Showers	1
Technical Drawings	20
Quick Reference Guide	2

Icons Menu

To help you to identify important product features, we have placed icons beside each product. When you're browsing through this brochure, simply fold out this flap so you can quickly refer to each icons meaning.



NEW PRODUCT



MAINS PRESSURE DESIGN

Suitable for mains water pressure installations above 150kPa.



ECO BRASS®

Made with lead-free EcoBrass® to protect water quality and for enhanced corrosion resistance.



COOL-TO-TOUCH TECHNOLOGY

Ensures the exterior never gets warmer than the mixed water temperature resulting in a safer shower environment.



EASY DIY INSTALLATION

Replace your shower handset on your own to simply upgrade your shower experience.



FLEXIBLE RAIL INSTALLATION

Adjustable mounting brackets for easy retrofit to existing installation holes.

Creating amazing water experiences since

1886

Creating amazing water experiences is what we do every day at Methven, and have done since 1886 when George Methven first started as a producer of brass and iron hardware in Dunedin, New Zealand.

Ŏ

Today, Methven is world renowned for beautifully designed, award-winning showers, taps and valves. It all stems from our knowledge of water. Our unique history as an island nation has taught us to take care of nature's most precious resource.

Over the years we have learned how to harness its power to cleanse, calm, refresh and invigorate. And it's this expertise - combined with our passion for design and innovation - that fuels our ongoing mission to create amazing water experiences, just for you.







Guaranteed quality

We're proud to stand by each and every one of our products with a lifetime warranty.

The reason for this is simple: we design and engineer our products here in New Zealand, so that we have control over the process from start to finish. We constantly push for perfection. In fact there is not a single component that hasn't been considered and refined for quality and durability at every stage - from design and engineering right through to manufacturing, crafting and even packaging.





Committed to the environment

At Methven we're committed to protecting the planet and reducing our environmental impact to help conserve the earth's natural resources.

Water is the earth's most precious commodity. Currently around one fifth of the world lives in a water-scarce region. And with water usage growing at twice the population rate, its preservation will only become more vital in years to come.

That's why at Methven we make taking care of water a primary focus in every product we develop.

For example, did you know that your shower uses around 30% of your household water consumption? So we've developed innovative technologies - such as Satinjet and Aurajet - that deliver a luxurious shower experience, while actually using less water.

Methven. Conserving energy and water to protect the planet for generations to come.

Your shower experiences Ŏ

Your shower should be a highlight of your day, transforming body and mind. But everyone has their own idea of the perfect shower. That's why at Methven we've spent a huge amount of time researching people's preferences, and creating innovations that turn your shower time into an amazing experience, every time.



Aurajet™

The next generation of showering has arrived.

20% more spray force and twice the amount of water on your skin than a conventional shower*.

* Compared to a Methven Conventional Shower at 9L per minute.

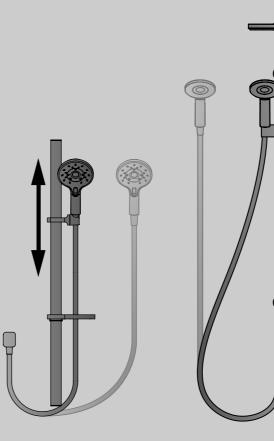
Satinjet°

A sensation only your skin can truly understand.

An amazing full-body shower sensation. Satinjet turns an everyday ritual into an experience like no other.

Which shower?

There's an abundance of different shower types to choose from across the Methven range. Here's a quick guide to ensure you choose the right shower for your bathroom environment:



RAIL SHOWER

Offers great flexibility - height

adjustability so the smallest or

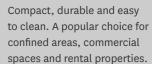
tallest users can enjoy a great

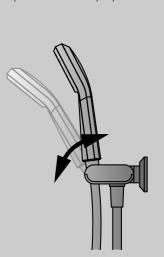
shower, plus a handset that

can be picked up for direct

family bathroom.





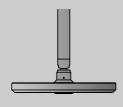


TWIN SHOWER SYSTEM

The ultimate shower for those who want the best of both worlds. Enjoy the flexibility of a rail shower with the added luxury of an overhead shower. body showering. Perfect for the Great for ensuites.

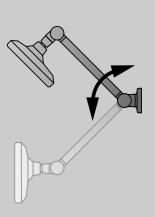


The simplicity of a fixed-point shower with the versatility of a movable showerhead. Can also be a handy addition to your bath or combined with an overhead for a more luxurious experience.



OVERHEAD SHOWER

For those who want an elegant yet minimalist look and a fully immersive experience. Overhead Showers are the ideal choice.



HI RISE SHOWER

A wall shower with the added bonus of height adjustability. Works well in a family bathroom.

METHVEN Aurajet[™]

The next generation of showering has arrived.

Introducing Aurajet[™]. Our most advanced, most invigorating shower experience ever, that turns conventional showering on its head.

Invisible nozzles generate individual jets of water that collide against precisely angled surfaces hidden within the contours of the unique halo-shaped showerhead.

The result is a stunning fan of luxuriously dense droplets that delivers a highly efficient shower with 20% more spray force and twice the amount of water contact on your skin than a conventional shower*. All this adds up to an enveloping warmth that has to be felt to be believed, and a heavenly experience that puts you in a great space, every time you shower.





















Aurajet™ Aio

The Aio shower employs groundbreaking Aurajet technology to deliver a fullbodied spray with maximum body contact and all-over warmth. It's our most advanced, most invigorating shower experience yet.

AURAJET

A stunning fan of luxuriously dense droplets that deliver a highly efficient shower with 20% more spray force and twice the amount of water on your skin*.

* Compared to a Methven Conventional Shower at 9L per minute.




ULTRA WIDE COVERAGE A full-bodied spray for

all-over warmth and maximum body contact.













1. AIO TWIN SHOWER SYSTEM

Drencher WELS 3★ 9L/MIN Handset WELS 3★ 9L/MIN CHROME > AOSSCPAU WHITE > AOSSCPWHAU











WELS 3★ 9L/MIN CHROME > AOOSCPAU WHITE > AOOSCPWHAU















1. AIO HI RISE SHOWER

WELS 3★ 9L/MIN CHROME > AOHRCPAU WHITE > AOHRCPWHAU



3. AIO HAND SHOWER

WELS 3★ 9L/MIN CHROME > AOWOBCPAU WHITE > AOWOBCPWHAU





4. AIO WALL SHOWER

WELS 3★ 9L/MIN CHROME > AOSACPAU WHITE > AOSACPWHAU



5. AIO HANDSET

2. AIO RAIL SHOWER

WELS 3★ 9L/MIN

CHROME > AOSRCPAU WHITE > AOSRCPWHAU

WELS 3★ 9L/MIN CHROME > AOHSCPAU WHITE > AOHSCPWHAU





Methven exclusive collection

METHVEN Satinjet°

A sensation only your skin can truly understand.

Turn an everyday ritual into a shower experience with award-winning Satinjet® technology from Methven.

Unlike conventional showers, **Satinjet**® uses unique twin-jet technology to create optimum water droplet size and pressure, with over 300,000 droplets per second. The result is an immersive, full-body shower sensation that transforms your regular shower into an experience like no other.

Satinjet® from Methven – prepare yourself for a truly sensational shower experience.







X





Escape MKII Showers

Satinjet®

Escape MKII

A classic form with modern design accents, the Escape MKII collection brings a distinctive design look to any home. Organic curves meet crisp edges to create a timeless look that's as practical as it is beautiful.

SATINJET

A full-body shower experience, like no other. Satinjet's colliding twin jets produce over 300,000 droplets of water per second for the ultimate shower experience.

MASSAGE

The luxurious Satinjet experience with an added massage function for a more powerful spray - ideal for rinsing your hair.



ULTRA WIDE COVERAGE

A full-bodied spray for all-over warmth and maximum body contact.





























4. ESCAPE MKII TWIN

SHOWER SYSTEM

Drencher WELS 3★ 9L/MIN

Handset WELS 3★ 9L/MIN

WHITE > KOSSCPWHAU SATIN CHROME > KOSSCPSCAU

ESCAPE MKII HI RISE SHOWER

WELS 3★ 9L/MIN WHITE > KOHRAWHAU SATIN CHROME > KOHRASCPAU



5. ESCAPE MKII WALL SHOWER ON UPSWEPT ARM

> WELS 3★ 9L/MIN WHITE > KOUSAWHAU SATIN CHROME > KOUSASCPAU





WELS 3★ 9L/MIN WHITE > SHKOWHAU SATIN CHROME > SHKOSCPAU





WELS 3★ 9L/MIN WHITE > KOWWHAU SATIN CHROME > KOWSCPAU









7. ESCAPE MKII HANDSET

3. ESCAPE MKII HAND

WELS 3★ 9L/MIN

WHITE > KOWOBWHAU

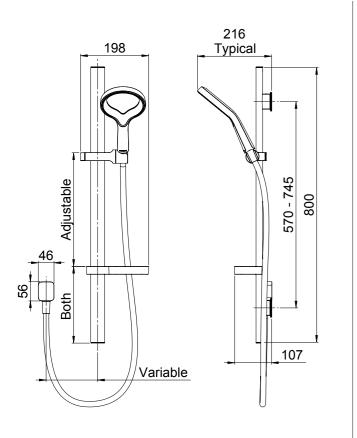
SATIN CHROME > KOWOBSCPAU

SHOWER

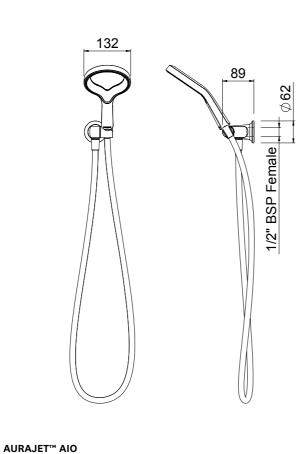




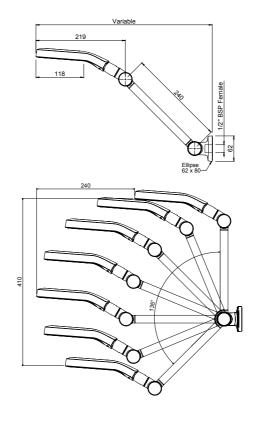
AURAJET™ AIO TWIN SHOWER SYSTEM



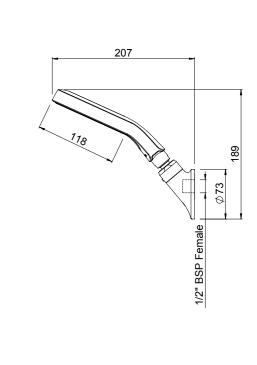
AURAJET™ AIO RAIL SHOWER



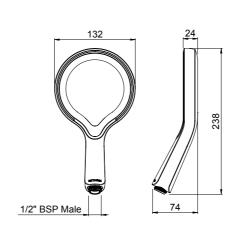
HAND SHOWER



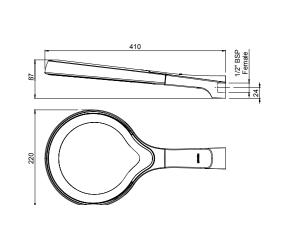
AURAJET™ AIO HI RISE SHOWER



AURAJET™ AIO WALL SHOWER

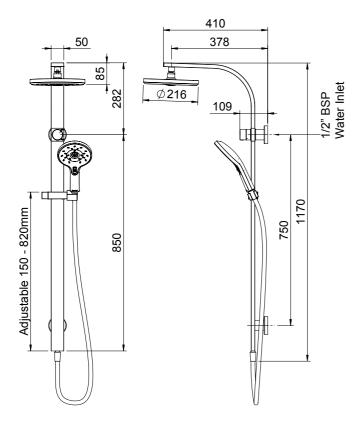


AURAJET™ AIO HANDSET



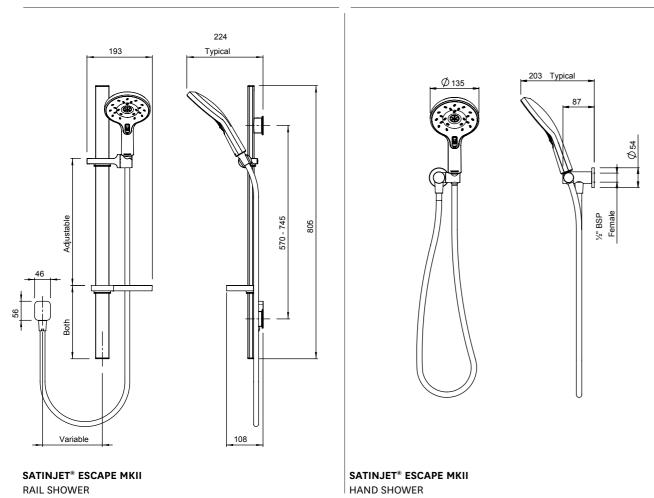
AURAJET™ AIO OVERHEAD SHOWER

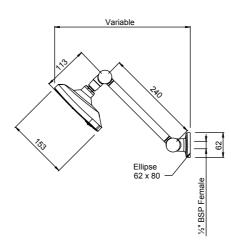




SATINJET® ESCAPE MKII

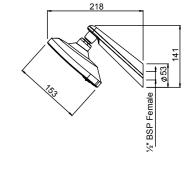
TWIN SHOWER SYSTEM





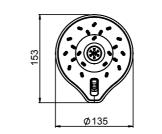
SATINJET® ESCAPE MKII

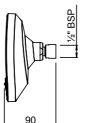
HI RISE SHOWER

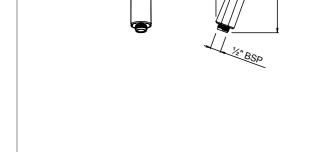


SATINJET® ESCAPE MKII

WALL SHOWER ON UPSWEPT ARM








SATINJET® ESCAPE MKII WALL SHOWER ROSE

SATINJET® ESCAPE MKII HANDSET

	FINISHES	REECE CODE	METHVEN CODE	WELS RATING	WATER FLOW RATE	AURAJET" TECHNOLOGY	SATINJET® TECHNOLOGY	EASY RETROFIT INSTALLATION
AURAJET™ AIO TWIN SHOWER SYSTEM	CHROME	2299917	AOSSCPAU	3	9 L/M	•		
	CHROME & WHITE	2299918	AOSSCPWHAU	3	9 L/M	•		
AURAJET™ AIO OVERHEAD SHOWER	CHROME	2299911	AOOSCPAU	3	9 L/M	•		•
	CHROME & WHITE	2299912	AOOSCPWHAU	3	9 L/M	•		•
AURAJET™ AIO RAIL SHOWER	CHROME	2285638	AOSRCPAU	3	9 L/M	•		•
	CHROME & WHITE	2285639	AOSRCPWHAU	3	9 L/M	•		•
AURAJET™ AIO HAND SHOWER	CHROME	2285640	AOWOBCPAU	3	9 L/M	•		•
	CHROME & WHITE	2285641	AOWOBCPWHAU	3	9 L/M	•		•
AURAJET™ AIO HI-RISE SHOWER	CHROME	2285646	AOHRCPAU	3	9 L/M	•		•
	CHROME & WHITE	2285647	AOHRCPWHAU	3	9 L/M	•		•
AURAJET™ AIO WALL SHOWER	CHROME	2285644	AOSACPAU	3	9 L/M	•		•
	CHROME & WHITE	2285645	AOSACPWHAU	3	9 L/M	•		•
AURAJET™ AIO HANDSET	CHROME	2285642	AOHSCPAU	3	9 L/M	•		•
	CHROME & WHITE	2285643	AOHSCPWHAU	3	9 L/M	•		•
SATINJET® ESCAPE MKII TWIN SHOWER SYSTEM	CHROME & SATIN CHROME	2285648	KOSSCPSCAU	3	9 L/M		•	
	CHROME & WHITE	2285649	KOSSCPWHAU	3	9 L/M		•	
SATINJET® ESCAPE MKII RAIL SHOWER	CHROME & SATIN CHROME	2241134	SHKOSCPAU	3	9 L/M		•	•
	CHROME & WHITE	2241140	SHKOWHAU	3	9 L/M		•	•
SATINJET® ESCAPE MKII HAND SHOWER	CHROME & SATIN CHROME	2241135	KOWOBSCPAU	3	9 L/M		•	•
	CHROME & WHITE	2241141	KOWOBWHAU	3	9 L/M		•	•
SATINJET® ESCAPE MKII HI RISE SHOWER	CHROME & SATIN CHROME	2241136	KOHRASCPAU	3	9 L/M		•	•
	CHROME & WHITE	2241142	KOHRAWHAU	3	9 L/M		•	•
SATINJET® ESCAPE MKII WALL SHOWER ON UPSWEPT ARM	CHROME & SATIN CHROME	2241137	KOUSASCPAU	3	9 L/M		•	•
	CHROME & WHITE	2241143	KOUSAWHAU	3	9 L/M		•	•
SATINJET® ESCAPE MKII WALL SHOWER ROSE	CHROME & SATIN CHROME	2241139	KOWSCPAU	3	9 L/M		•	•
	CHROME & WHITE	2241145	KOWWHAU	3	9 L/M		•	•
SATINJET® ESCAPE MKII HANDSET	CHROME & SATIN CHROME	2241138	KOHPWHAU	3	9 L/M		•	•
	CHROME & WHITE	2241144	KOHPSCPAU	3	9 L/M		•	•









METHVEN

methven.com

NEW ZEALAND Methven Limited 41 Jomac Place

Avondale Auckland 1026 New Zealand

Phone: 0800 804 222

AUSTRALIA

Methven Australia Pty Limited 16 Gipps Street, Collingwood Victoria 3066 Australia

Phone: 1300 638 483

UNITED KINGDOM

Methven UK Limited Methven Experience Centre 3/3A Stone Cross Court, Yew Tree Way Golborne, Warrington WA3 3JD

United Kingdom Phone: 0800 195 1602 CHINA

Heshan Methven Bathroom Fitting Co. Ltd. A, Dong Xi Development Zone Zhishan Town, Heshan City Guangdong Province China

Phone: 400 889 2080

Please note: While every effort is made to ensure that the details in this brochure were correct at the time of printing, Methyen reserves the right to alter specifications or product from that shown.



This brochure is produced using Elemental Chlorine Free (ECF) pulp sourced from farmed eucalyptus trees and manufactured under the strict ISO14001 Environmental Management System. Printed with soy-based printing inks.

Bathroom Happiness™

Visit any one of our 300 showrooms around Australia for all the latest products, concepts and inspiration to make your bathroom whatever you want it to be. And for the ultimate bathroom experience, go to one of our new bathroom life ™ stores where you will find the biggest range of leading Australian and international brands.

Call 1800 032 566 or visit www.reece.com.au for your nearest bathroom showroom.

Due to limitations in the printing process the colours in this brochure are a guide only. The manufacturer/distributor reserves the right to vary specifications or delete models from their range without prior notification. The manufacturer/distributor takes no responsibility for printing errors.



